# **GRATING PACIFIC**

# **MOLDED FIBERGLASS GRATING SIZES & OPTIONS**

**Panel Size** 

3' x 10'

4' x 8'

4' x 12'

### 1" Deep 1-1/2" Square Mesh

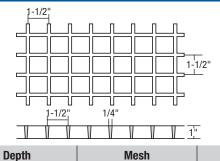
1"

1"

1"

1"

1"



1-1/2" Square

1-1/2" Square

1-1/2" Square

LOAD BAR CENTERS 1-1/2" **CROSS BAR CENTERS 1-1/2" OPEN AREA 70%** WEIGHT/SQ. FT. 2.5 LBS.

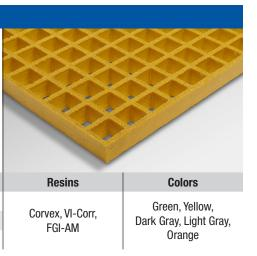
Weight

75#

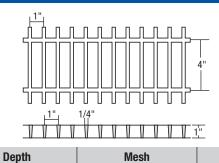
80#

120#

LOAD BAR WIDTH 1/4" ±



#### 1" Deep 1" x 4" Rectangular Mesh



1" x 4" Rect.

1" x 4" Rect.

LOAD BAR WIDTH 1/4" ± LOAD BAR CENTERS 1"

CROSS BAR CENTERS 4" OPEN AREA 69% WEIGHT/SQ. FT. 2.5 LBS.				
Panel Size	Weight	Resins	Colors	
10' x 3'	75#	Corvex, VI-Corr,	Green, Yellow,	
8' x 4'	80#	FGI-AM	Dark Gray, Light Gray, Orange	

#### 1-1/2" Deep 1-1/2" Square Mesh -1/2 LOAD BAR WIDTH 1/4" ± LOAD BAR CENTERS 1-1/2" **CROSS BAR CENTERS 1-1/2"** 1-1/2" **OPEN AREA 70%** لک ا j WEIGHT/SQ. FT. 3.75 LBS. Т ור T ٦٢ Т Ţ 1/4' 1-1/2" Mesh Panel Size Weight Colors Depth Resins 1-1/2" Square 1-1/2" 3' x 10' 113# Green, Yellow, 1-1/2" 1-1/2" Square 4' x 8' 120# Corvex, VI-Corr, Dark Gray, Light Gray, FGI-AM 1-1/2" Square 1-1/2" 5' x 10' 188# Orange 1-1/2" 1-1/2" Square 4' x 12' 180#


# ₩≧ **GRATING PACIFIC**

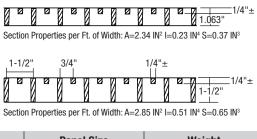
# **MOLDED FIBERGLASS GRATING SIZES & OPTIONS**

## 2" Deep 2" Square Mesh



#### Micro-Mesh<sup>®</sup> - 3/4" Square Mesh 🔥

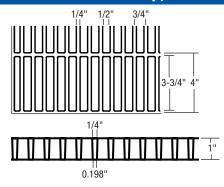






Depth	Mesh	Panel Size	Weight	Resins	Colors
1"	3/4" Square	4' x 12'	139#	Corvex	Light Gray
1-1/2"	3/4" Square	4' x 12'	216#		

#### ECOGRATE<sup>®</sup>62 - 1" Deep, 3/4" x 4" Rectangular Mesh (5



Depth

1"

LOAD BAR WIDTH 1/4" ± LOAD BAR CENTERS 3/4" CROSS BAR CENTERS 4" OPEN AREA 62% WEIGHT/SQ. FT. 3.0 LBS.

Weight

144#



All products are available in the full range of resin and colors indicated on our Resins & Colors chart (see above). Specialty patterns and alternative depths are also available. Please contact us for additional information. Page 2 of 2

Panel Size

4' x 8'

4' x 10'

4' x 12'

Mesh

3/4" x 4"