

Stair Nosings & Treads

www.gratingpacific.com


CAST NOSINGS & TREADS

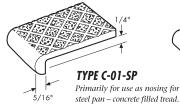
SuperTread Stair Nosings and Treads are sand finish castings with abrasive embedded to a minimum depth of 1/16 inch in the wear surface. Cross hatching or fluting is clean and well defined to a minimum depth of 1/16 inch.

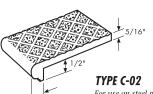
AVAILABLE IN: CAST IRON, CAST ALUMINUM AND CAST BRONZE ABRASIVE IN LENGTHS UP TO 8'-0"



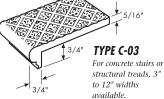
STAIR NOSINGS













TYPE C-16

One edge rounded, for use on steel pan tread or as grating nosing.

TYPE C-04

larger nosing.

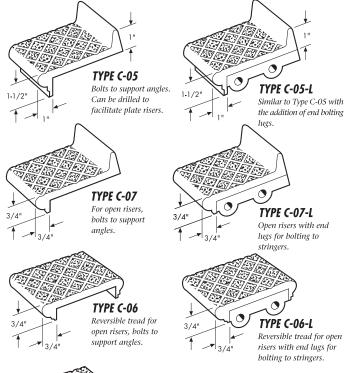
5/16"

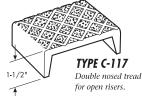
Available in widths up to 12",

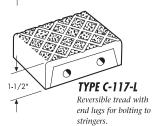
can be used as nosing or placed

Similar to type C-03 with

STRUCTURAL TREADS







TYPICAL SPACING FOR HOLES IN END LUGS AND DRILLING FOR CARRIER ANGLES

~~~		····
L		1
7		\
7		ン
	T	-
1-3/8"	1-1/4" for 4" Wide Tread	1-3/8"
1-1/2"	2" for 5" Wide Tread	1-1/2"
1-1/2"	3" for 6" Wide Tread	1-1/2"
1-3/4"	3-1/2" for 7" Wide Tread	1-3/4"
2"	4" for 8" Wide Tread	2"
2"	5" for 9" Wide Tread	2"
2"	6" for 10" Wide Tread	2"
2"	7" for 11" Wide Tread	2"
2"	8" for 12" Wide Tread	2"

## **SURFACES**



CROSS HATCHED STANDARD

Also Available





ANCHORS



#### STANDARD

1-1/2" deep steel wing anchor.



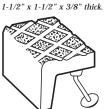
Concealed integral cast anchor.

MINIMUM THICKNESS FOR VARIOUS CASTING SIZES				
CAST	IRON	ALUM	IINUM	
WIDTH	THICKNESS	WIDTH	THICKNESS	
To 6"	5/16"	To 12"	5/16"	
To 12"	3/8"	To 24"	3/8"	
To 36"	1/2"	То 30"	1/2"	
To 40"	5/8"	To 40"	5/8"	

## **CURB BARS**










**TYPE CB-250** 2-1/2" x 2-1/2" x 1/2" thick.

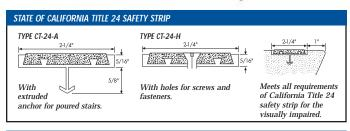
ANCHORS BENT TO SHAPE PRIOR TO INSTALLATION IN FIELD.

# **EXTRUDED ALUMINUM NOSINGS**

SuperTread Extruded Aluminum Nosings are manufactured with a base container of 6063-T5 extruded aluminum filled with an abrasive mixture of aluminum oxide and silicon blend, compacted and bonded by 100% solid epoxy. Manufactured in lengths up to 24'-0".

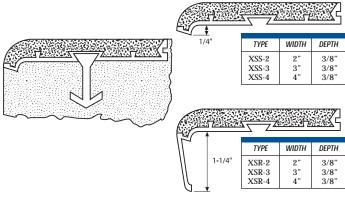
STANDARD COLORS ARE BLACK AND YELLOW. FOR ADDITIONAL COLORS, SEE COLOR CHART ON BACK OF CATALOG.





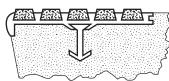


## **SOLID ABRASIVE NOSINGS**





## RIBBED ABRASIVE NOSINGS

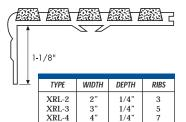


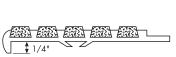


TYPE	WIDTH	DEPTH	RIBS
XRS-2	2"	1/4"	3
XRS-3	3"	1/4"	5
XRS-4	4"	1/4"	7

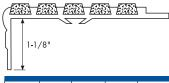


TYPE	WIDTH	DEPTH	RIBS
XRF-1.3	1-3/8"	1/4"	2
XRF-3	3"	1/4"	5



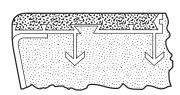


TYPE	WIDTH	DEPTH	RIBS	TILE
XTS-2	2"	1/4"	3	1/8"
XTS-3	3"	1/4"	5	1/8"
XTS-4	4"	1/4"	7	1/8"



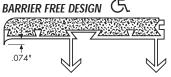
TYPE	WIDTH	DEPTH	RIBS	TILE
XTL-2	2"	1/4"	3	1/8"
XTL-3 XTL-4	3" 4"	1/4" 1/4"	5 7	1/8" 1/8"

# ABRASIVE NOSINGS FOR STEEL PAN STAIRS





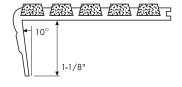
TYPE	WIDTH	DEPTH	RIBS
XRS-2-BF	2"	1/4"	3
XRS-3-BF	3"	1/4"	5
XRS-4-BF	4"	1/4"	7



TYPE	WIDTH	DEPTH
XSS-2-BF	2"	3/8"
XSS-3-BF	3"	3/8"
XSS-4-BF	4"	3/8"

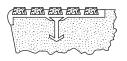


TYPE	WIDTH	DEPTH
XSB-2	2"	3/8"
XSB-3	3"	3/8"
XSB-4	4"	3/8"

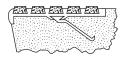


TYPE	WIDTH	DEPTH	RIBS
XRR-3	3"	1/4"	5

## **ANCHOR OPTIONS**

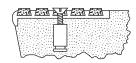


STANDARD CONTINUOUS EXTRUDED



STRAP ANCHORS

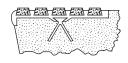
1" wide, 12" O.C.±



**LEAD TAMPIN**For existing concrete.




WOOD SCREWS
For existing wood stairs.

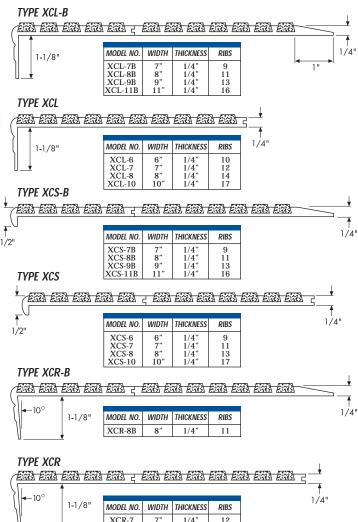


WING ANCHORS
1" wide, 12" O.C.±

# EXTRUDED ALUMINUM STAIRCOVERS




11 inches (widths exceeding 6" are provided in two pieces) and lengths up to 20'-0". Installation is easily accomplished with lead tampins or wood screws. Nosings are available as shown while the back ends can be provided square or bevel cut. By using a combination of tongue-and-groove pieces, entire platforms can be covered providing safe, renewed walking surfaces.



#### **COLORS AVAILABLE**

variety of widths from 6 to



SuperTread abrasive filler is readily available in 15 basic colors. The coloring pigment is blended with the abrasive filler assuring consistent color tone throughout the entire depth of the tread providing long lasting beauty. Black is stock standard color and will be supplied unless a optional color is specified. Special color blends are available upon request. Color samples are also available upon request.





www.gratingpacific.com

#### Southern California

3651 Sausalito St., Los Alamitos, CA 90720 TEL (800) 321-4314 • FAX (562) 598-2740

#### Central/Northern California

1398 Mariani Court, Unit 120, Tracy, CA 95376 TEL (800) 491-7999 • FAX (209) 832-6311

#### Oregon

2775 N. Front St., Woodburn, OR 97071 TEL (800) 942-4041 • FAX (503) 980-2068

#### Washington

18340 Andover Park West, Tukwila, WA 98188 TEL (800) 243-3939 • FAX (206) 575-6455